LED Recessed Downlight





⊥ TIS ERDL100

Application

Recessed downlight is designed to use for office buildings, shopping centers, convenience stores, modern trade stores, discount stores, hotels, resturants, residences, recreation centers, museums,etc.

Specification

Housing High purity Aluminium die-formed **Finishing** Powder coated in white Diffuser Polycarbonate (PC) Mounting Recessed Power 10/14W **Light Source** LED-COB Colour Temperature 3000/4000/5000K

CRI >90/ >90/ >80 Lamp Output 10W: 1120/1215/1290lm

14W: 1540/1660/1805lm **Luminaire Output** 10W: 973/1051/1118 lm 14W: 1363/1472/1594 lm

Beam Angle 98 degree **Control Gear** Separate driver **Power Supply** 220-240VAC,50Hz

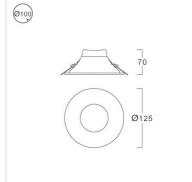
Power Factor >0.9 **Insulation Class IP Rating** 20 **Luminaire Lifetime** 40,000 hrs. Equivalent 10W : CFL 18W

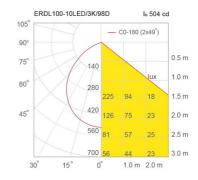
14W : CFL 26W

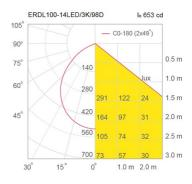
Ordering Data

Model	Watt
ERDL100/WH-10LED	10W
ERDL100/WH-14LED	14W









Related Products

